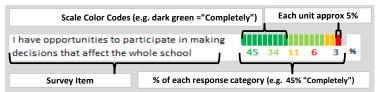
MY VOICE, MY SCHOOL Parent/Guardian Survey 2015 Report

HOW TO READ THIS REPORT



MEASURE SCORES

 Scores are calculated by aggregating the response items in that measure, giving more weight to those reponse items that are harder to agree with.

 Because schools are compared to other schools in the district, performance may be labeled "weak" despite having a majority of positive responses to individual items.



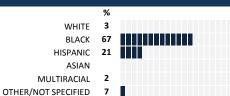
0-19 VERY WEAK

RESPONSE RATE

My School's Response Rate

- Results not reported for schools with a response rate less than 30%.
- Response rate estimated by dividing the school's April 2015 enrollment by total number of children parents report having at the school.

SURVEYED PARENT RACE



SCHOOL RECOMMENDATION

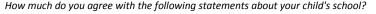
How likely are parents to recommend this school, on a scale of 1 to 10?

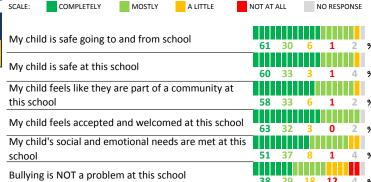
My School's Average Score

8.3

63%

SCHOOL SAFETY

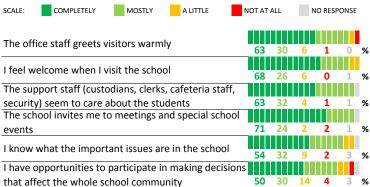




SCHOOL COMMUNITY

My School's Score	56	NEUTRAL
-------------------	----	---------

How much do you agree with the following statements about your child's $\$ school?



QUALITY OF FACILITIES

EXCELLENT

My School's Score	76	STRONG
-------------------	----	--------

How would you rate the quality of the following facilities at your school?

SATISFACTORY

Your child's classroom	61	26	2	12	3	 %
Access to technology	58	23	3	13	3	%
Library	61	23	2	12	3	%
Gym	62	23	2	11	3	%
Food services/nutritious meals	55	27	4	12	3	%
Overall cleanliness of the school	65	25	0	8	3	%

PARENT-TEACHER PARTNERSHIP

My School's Score	28	WEAK

How much do you agree with the following statements about your child's								
teacher?								
SCALE: COMPLETELY MOSTLY A LITTLE	TA TON	ALL	N	O RESF	ONSE			
TI								
The teacher(s) respects me	74	22	4	1	0	%		
The teacher(s) does his or her best to help my child								
learn	66	29	3	1	1	%		
The teacher(s) always has my child's best interest in						Ĺ		
mind	66	26	7	0	1	%		
I am comfortable sharing my concerns with this						Ĺ		
teacher(s)	67	25	5	3	1	%		
My child can learn a lot from this teacher(s)								
		25	5	1	1	%		
My child will be more successful as an adult because						i .		
of this teacher(s)	54	33	9	2	2	%		
The teacher(s) let me know what they are working								
on in class	60	26	7	5	2	%		
The teacher(s) contacts me personally to discuss my		TŤ		M	ī	<u> </u>		
child (strengths, weaknesses)	56	21	15	R	1	%		
The teacher(s) provides suggestions for how to		ıii		ŭ	ŵ			
	58	26	10	5	1	%		
support my child in school	30	20	10	•	-	/0		

ADDITIONAL ITEMS

610193

SCALE:	COMPLETELY	MOSTLY		A LITTLE	ı	NOT AT ALL	1	IO RES	PONS	SE
I'm happy with my child's summer learning					ı	44 34	14	5	2	%
opportunities.					44 34	14	э 	3	70	
I feel like grading practices in this school are fair					50 30	12	3	5	%	
The child	dren at this scho	ol respect the	2 S	chool staff		52 26			2	%
				32 30	,	_	3	/0		

Network - Network 12

Office of Accountability

School ID -

November 2015

DON'T KNOW/DNA NO RESPONSE

